

# **PODIATRY** Dystrophic nail care for people living with epidermolysis bullosa (EB)


# This is how life feels to people with EB.

LOWE GGK

#### WHAT IS EPIDERMOLYSIS BULLOSA?

EB is a group of rare genetic disorders characterised by fragility of the skin and mucous membranes and mechanically induced blistering. EB comprises four main types - EB simplex (EBS), junctional EB (JEB), dystrophic EB (DEB), and Kindler EB (KEB), with more than 30 subtypes. EB is clinically heterogeneous including a broad spectrum of severity.

Cover photo: Miguel Miranda Cecato, living with EB simplex, aged 4, Brazil (photo credit: Guilherme Gobbi)



ABOUT THIS BOOKLET..... WHAT ARE DYSTROPHIC NAILS IN RECOMMENDED TREATMENTS... WOUND CARE AND PAIN MANAGE STAYING ACTIVE AND MOBILE... HELP FROM YOUR/YOUR CHILD'S GET INVOLVED.... GENERAL INFORMATION CREDITS INFORMATION CONTACT INFORMATION NOTES... NATIONAL DEBRA GROUPS...

# **CONTENTS**

.06
.08
.10
.12
. 15
. 16
. 18
.20
.22
.24
.25
.26

5



Diane Laverne Inns, living with EB simplex, aged 51, United Kingdom

#### Foreword

In an EB registry study involving males and females of all ages, dystrophic nails were reported on 33.3% of patients with EB simplex, 90% of patients with junctional EB, 83.25% of patients with dominant dystrophic EB, and 94.8% of patients with recessive dystrophic EB (Rogers, 2002).

#### Who is this booklet for?

This booklet is for people living with any of the following types of EB:

- ► EB simplex (EBS)
- dystrophic EB (DEB)
- ▶ junctional EB (JEB)
- ► Kindler EB (KEB)

► EB acquisita (EBA) - autoimmune, not genetic\* \*There was no evidence found in this population group for the CPG. However, it is assumed that they would require the same support.

#### What is this booklet about?

This booklet provides information on dystrophic nail care for people for people living with EB.

Topics covered in this booklet include:

- ▶ what are dystrophic nails in EB?
- what are the recommended treatments?
- helpful tips
- ► wound care and pain management
- staying active and mobile
- how your/your child's podiatrist can help

#### Where does the information in this booklet come from?

The information and recommendations in this booklet are derived from the "Foot care in Epidermolysis bullosa: Evidence-based Guideline". The guideline was written in 2018 by a group of EB healthcare professionals, individuals living with EB, and family members. The information and recommendations in the guideline come from a variety of sources including clinical research and expert opinion.

There are three different types of recommendation in this booklet:





STRONG RECOMMENDATION based on good-quality research evidence RECOMMENDATION based on research evidence



This icon signposts to recommendations that overlap with those from other EB clinical practice guidelines (CPGs). These are referenced to on page 21.

# **ABOUT THIS BOOKLET**

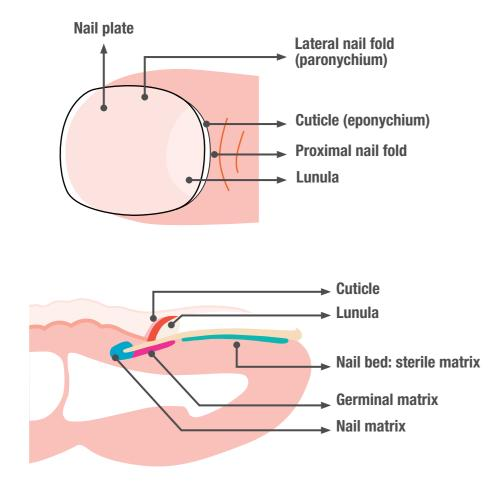




# WHAT ARE DYSTROPHIC NAILS IN EB?

Dystrophic nails refer to changes and abnormalities to the nail resulting from trauma and scarring of the nail plate and matrix. This can cause the nail (toenails, fingernails, or both) to appear damaged, misshapen, discoloured, thickened, and curvy. Some nails may even start to lift from the nail plate or come off completely.

#### Anatomy of a nail and cross section



Growing up with very thick and sharp fingernails was sometimes a challenge. I had to be extra careful whenever I changed my clothes, as they would get caught in things, which can be extremely painful. Sometimes I'd wake up with scratch marks on my face and body.

Male, living with junctional EB, aged 35, Australia



Dystrophic nails can be very problematic in EB and may affect all EB subtypes. There is a large range of severity from nail abnormalities that may cause severe disability and pain to only mild cosmetic problems.



# WHAT ARE DYSTROPHIC NAILS IN EB?



9

#### **Nail care for toes and fingers**






Add 5 litres of clean lukewarm water and 2 tablespoons of salt (45 g)






Soften the nails by soaking them in lukewarm water with salt

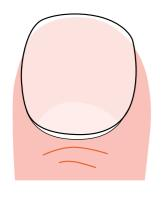




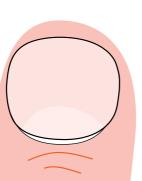
File nails with an emery board and keep nails trimmed straight across



### **Trimming nails**



Correct



For adults and thick nails = daily

For children = once per week

Incorrect

If you or your child has dystrophic fingernails or toenails, you are advised to:

- keep fingernails and toenails trimmed straight across
- ▶ file nail surfaces with an emery board after softening the nails by soaking them in warm saline water, baby oil, or in the bath
- apply emollient or moisturiser daily for adults and weekly for children. A urea-based cream is making it easier to cut.

#### **Strong recommendation**

Manage problematic dystrophic nails by applying a topical therapy and implementing a nail reduction treatment

Podiatrists are sometimes asked to deal with fingernails as well as toenails by their EB consultant. Podiatrists should ensure that this activity is within the scope of the podiatric practice act for their country and check whether certification is required.

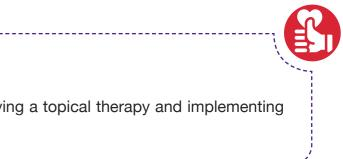
#### **Helpful tips**

- Many people living with EB have also reported bad experiences regarding podiatrists who have no understanding of the nature of the condition. Those with access to a can pass on the podiatry service contact details to provide any additional support/ information/advice to their local podiatrist.
- Please direct your/your child's podiatrist to the areas of treatment you wish to be managed and instruct them as to how much you would like the nail cut back or filed.
- Ensure footwear is the appropriate size and depth to accommodate dystrophic nails to avoid rubbing.

**As an EB patient, my nails are much more prominent and more difficult to** cut, it can be time consuming and painful. But with the help of the special equipment podiatrists use, it helps make the procedure pain-free.

# **RECOMMENDED TREATMENTS**


recommended to reduce the thickness of the nail. This will also hydrate the nail, softening it and



Male, living with junctional EB, aged 35, Australia

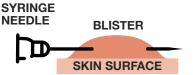
# WOUND CARE AND PAIN MANAGEMENT

Bigger blisters = bigger wounds! Pop a blister as soon as you see it. Cleaning and removing debris/ dead tissue helps to reduce bacteria in wounds and promote wound healing.



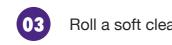
Prepare all dressing material in suitable sizes and amounts in advance to keep dressing changing times shorter.

Use a clean needle to create an entry and exit hole so the fluid



02





can escape

Roll a soft clean cloth over the blister to expel fluid





The roof should be left on the blister to protect the wound







As EB blisters are not self-limiting and can spread, intact blisters should be lanced and fully drained even at the areas of the feet and toes. Your/your child's specialist EB trained podiatrist or EB team may have shown you how to do this but you can also find advice in the skin and wound care CPG and from the illustration on page 12 of this booklet.



Wound dressings, insoles, and socks will also need to be considered when using footwear. If dressings are worn daily on the feet then foot size should be measured with dressings in place when choosing suitable footwear.

Painful feet and neuropathic pain are common complaints with EB. Neuropathic pain is caused by damage or injury to the nerves that transfer pain information. This pain is often described as a 'burning' pain on the soles of the feet. Some of these issues are addressed in the pain management CPG. They emphasise that an important aspect of pain care for individuals is to have careful or professional attention to their footwear, nails, orthotics, and hyperkeratosis management. Hyperkeratosis refers to thickening of the outer skin layer made of keratin protein.



#### Strong recommendation from the pain management CPG

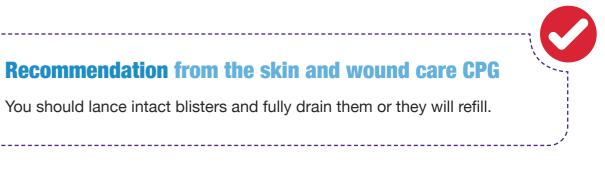
Discuss how to optimise your/your child's pain control with your/your child's specialist EB trained podiatrist or EB team.



#### **Recommendation from the pain management CPG**

Discuss with your/your child's specialist EB trained podiatrist or EB team to see if there are any topical therapies you could use.

# **WOUND CARE AND PAIN MANAGEMENT**





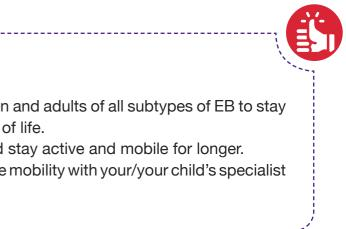
Problems such as blistering, hyperkeratosis (callus), nail loss, altered gait, and deformity can result in reduced mobility and, eventually, increased wheelchair use. Preventing these problems can help you/your child to stay mobile for longer and improve your/their quality of life.

#### **Recommendations**

- ► Preventing these problems can help children and adults of all subtypes of EB to stay mobile for longer and improve their quality of life.
- ► Podiatric treatment can help you/your child stay active and mobile for longer.
- ► Discuss how to access programs to optimise mobility with your/your child's specialist EB trained podiatrist or EB team.

**In the absence of any current ability to switch off EB, good quality and** of life. **77** 

# **STAYING ACTIVE AND MOBILE**



# regular podiatry is the single most useful intervention to improve quality

**Consultant Dermatologist, United Kingdom** 

# **HELP FROM YOUR/YOUR CHILD'S PODIATRIST**

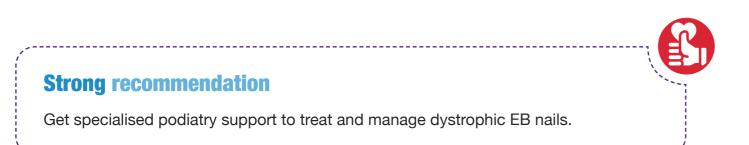
### How your/your child's podiatrist can help

Specialist EB trained podiatrists should be available to:

- ► file nail surfaces with an emery board
- extract a difficult nail
- help with dystrophic nail management
- examine your/your child's feet
- develop podiatry treatment plans and recommend suitable footwear
- offer treatment at a specialist clinic, such as for the development of bespoke footwear
- recommend appropriately trained podiatry services near your home.

Please contact your national DEBRA group for more information on your local EB specialist clinic.

When people want to go privately we advise them to check the podiatrist is registered with their governing body.

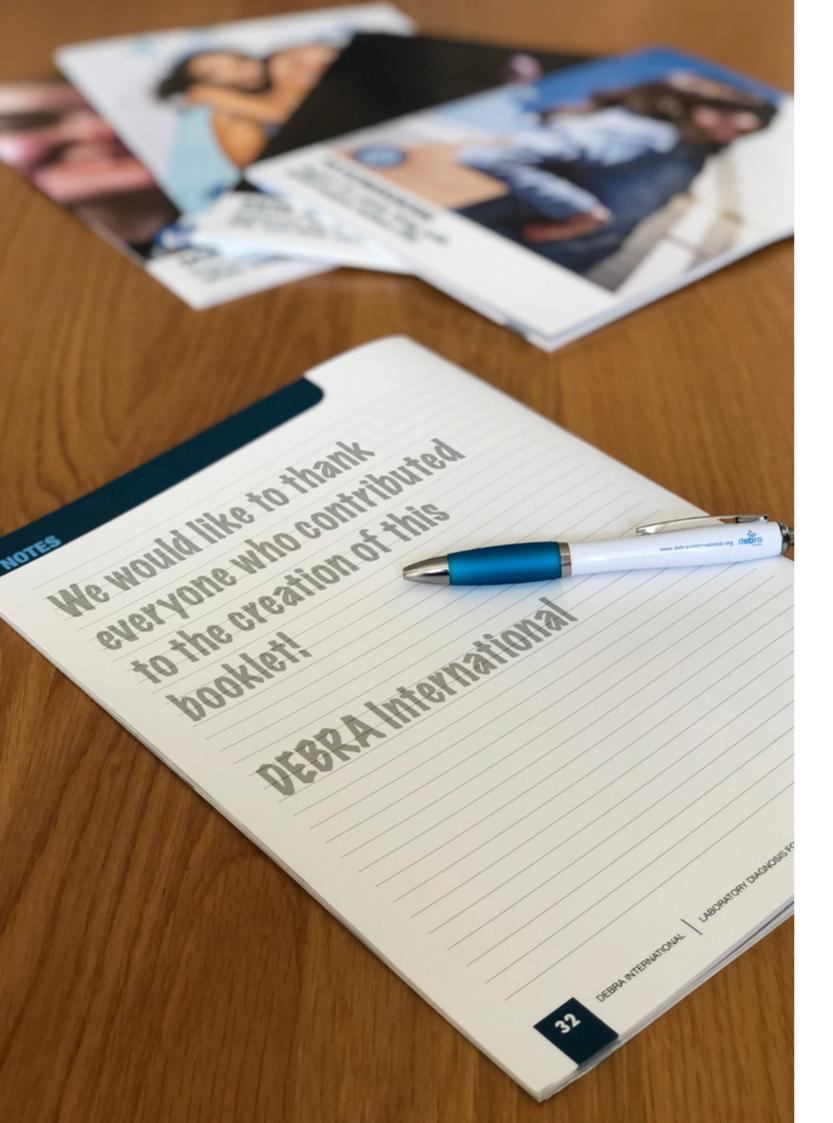


**C** Patients who have never had Podiatry care before are often hesitant about allowing someone to tend to their feet but, even after simple treatments such as nail care, the reactions are overwhelmingly positive!

Mark O'Sullivan, Podiatrist, United Kingdom

Janaína Rodrigues Pereira, living with recessive dystrophic EB, aged 40, Brazil (photo credit: Suelen Szymanski)





#### Tell us what you think

Have your say in the future patient versions of clinical practice guidelines (CPGs) for epidermolysis bullosa (EB)

The purposes of this survey are to:

- assess the quality of the information, presentation, and delivery of the patient versions
- help us to develop a standard for all patient versions now and in the future.

The data collected will help us to improve the information provided and experience of the user in all future CPG patient versions. The data may be used to report the development steps taken to improve their guality; this may be done through conference presentations, posters, abstracts, or studies.

We want to make sure that all patient information provided meets the needs of everyone living with EB.

#### Help us create new CPGs and patient versions

All responses to the above survey are confidential unless you decide to join the DEBRA International CPG network. Please consider joining the network if you are interested in becoming involved in the development of CPGs and patient versions in the future. To join the network, please complete question 1 on page 7. If you do not complete this question, we will not receive any of your personal details and you will remain anonymous. Joining the CPG network is entirely voluntary and you may choose to opt out at any time by contacting DEBRA International.

If you have any questions when completing this survey or about joining the CPG network, please contact the DEBRA International CPG Coordinator, Kattya Mayre-Chilton by email at: kattya.mayrechilton@debra-international.org

#### **TELL US WHAT YOU THINK!**

Answer the survey to help us improve the patient versions of the CPGs: www.surveyhero.com/c/PatientVersionsSurvey

### **GET INVOLVED**

# **GENERAL INFORMATION**



Miguel Kingerski da Silva Calgaro, living with recessive dystrophic EB, aged 5, Brazil (photo credit: Suelen Szymanski)

# Disclaimer

The information contained in this booklet does not indicate an exclusive course of action or serve as a standard of medical care. Variations, taking individual circumstances into account, may be appropriate. The authors of this booklet have made considerable effort to ensure that the information contained within accurately reflects the content of the guidelines on which it is based. The authors, DEBRA UK, and DEBRA International accept no responsibility for any inaccuracies, information perceived as misleading, or the success of any recommendations, advice, or suggestions detailed in this booklet. The information provided on the following pages is subject to change without notice. For the most up-to-date information on available clinical practice guidelines, booklets, and contact information, please visit: www.debra-international.org

#### Copyright

© Copyright DEBRA International 2020. All rights reserved. This work is licensed under the terms of the <u>Creative Commons Attribution-NonCommercial-NoDerivatives License</u>, which permits use and distribution in any medium, provided the original work is properly cited, the use is non-commercial, and no modifications or adaptations are made.

#### **Development source**

#### Foot care in Epidermolysis bullosa: Evidence based guidelines

This CPG was approved by DEBRA International and funded by DEBRA UK.

To access the following CPGs and patient version booklets, please visit: <u>www.debra-international.org</u>

#### **Podiatry booklets**

- ► Podiatry hyperkeratosis (callus) care for adults living with epidermolysis bullosa (EB)
- ► Podiatry footwear advice for parents caring for a child living with epidermolysis bullosa (EB)
- Podiatry footwear advice for adults living with epidermolysis bullosa (EB)

#### Other CPG topics referred to in this booklet



International Consensus Best Practice Guidelines for Skin and Wound Care in Epidermolysis Bullosa

Pain care for patients with epidermolysis bullosa: Best care practice guidelines

#### **Other CPG topics**

- ► Clinical Practice Guidelines for Epidermolysis Bullosa Laboratory Diagnosis
- Management of Cutaneous Squamous Cell Carcinoma in Patients with Epidermolysis Bullosa: Best Clinical Practice Guidelines
- Occupational therapy for epidermolysis bullosa: clinical practice guidelines
- ▶ Oral Health Care for Patients with Epidermolysis Bullosa Best Clinical Practice Guidelines
- Psychosocial recommendations for the care of children and adults with epidermolysis bullosa and their family: evidence based guidelines

#### **Other languages**

We are happy to consider requests for this booklet to be provided in other languages. Please send all enquiries to: <u>office@debra-international.org</u>

# **GENERAL INFORMATION**



living with epidermolysis bullosa (EB) a child living with epidermolysis bullosa (EB) epidermolysis bullosa (EB)

Bullosa Laboratory Diagnosis Ircinoma in Patients with Epidermolysis Bullosa:

a: clinical practice guidelines is Bullosa - Best Clinical Practice Guidelines f children and adults with epidermolysis bullosa

#### How was the Foot care guideline produced?

- ▶ The CPG development group consisted of EB experts: podiatrists, dermatologists, a physiotherapist, a dietitian, and patient representatives.
- All panel members completed written conflict of interest and code of conduct declarations.
- During guideline development, they conducted several panel meetings where six to nine members would meet in person and virtually. They discussed the clinical questions and methodology; reviewed the evidence (publications in the field of EB podiatry research); formulated recommendations; and agreed on the guideline's structure and wording.
- CPGs are based on a critical, extensive, and exhaustive review of the most relevant publications in the field of EB podiatry and foot care research together with the personal experiences of the panel members.
- ▶ To identify publications, seven electronic search engines were accessed, including Wiley Online Library, Google Scholar, Athens, ResearchGate, Net and PubFacts.com. The search period ended December 2018.
- Out of 46 papers appraised, 36 were chosen for the final recommendations by six panel members according to the Critical Appraisal Skills Programme (CASP) and Scottish Intercollegiate Guidelines Network (SIGN) guality rating.

#### **Panel group**

- M T Khan CPG Lead (United Kingdom / Australia) Specialist EB Paediatric Podiatrist - Great Ormond Street Hospital for Sick Children, London; Royal London Hospital for Integrated Medicine, UCLH, London; St George Hospital, Sydney, NSW: Barts and The London NHS Foundation Trust. London
- M O'Sullivan CPG Co-lead (United Kingdom) Specialist EB Adult Podiatrist - University Hospitals Birmingham NHS Trust, Solihull Hospital, Solihull
- B Faitli CPG Member (United Kingdom) Person living with EB
- ► J E Mellerio CPG Member (United Kingdom) Consultant - St John's Institute of Dermatology, Guy's and St Thomas' Hospital NHS Foundation Trust, London
- R Fawkes CPG Member (United Kingdom) Specialist EB Podiatrist (Retired) - St Thomas' Hospital NHS Foundation Trust, London
- M Wood CPG Member (United Kingdom) Specialist EB Paediatric Physiotherapist - Great Ormond Street Hospital for Sick Children, London
- L D Hubbard CPG Member (United Kingdom) Principal dietitian in adult EB - St Thomas' Hospital NHS Foundation Trust, London

- A G Harris CPG Member (Australia) Dermatologist - St George Hospital, Sydney, NSW; Department of Dermatology, Concord Hospital, Sydney, NSW
- L lacobaccio CPG Member, CPG patient version Lead (Australia) Specialist EB Adult Podiatrist - The Royal Melbourne Hospital, Melbourne, VIC
- T Vlahovic CPG Member (United States) Specialist EB Podiatrist - Temple University, Philadelphia, PA
- L James CPG Member (United Kingdom) Specialist EB Adult Podiatrist - University Hospitals Birmingham NHS Trust, Solihull Hospital, Solihull
- L Brains CPG Member; Patient version Co-lead (Australia) Person living with EB
- M Fitzpatrick CPG Member (Australia) Person living with EB, DEBRA Australia
- K Mayre-Chilton Methodologist, CPG Member (United Kingdom) DEBRA International CPG Coordinator; Specialist Adult Research Dietitian - Guy's and St Thomas' Hospitals NHS Foundation Trust, London

#### **External review group**

- C Pankhurst (UK) Clinical Specialist - Guy's and St Thomas' Hospitals NHS Foundation Trust, London; Clinical Network: Foot Care (Co-chair); British Association of Prosthetists and Orthotists; (Professional Affairs Committee Co-vice-chair); Foot in Diabetes UK (Vice-chair)
- K A Bø (Norway) Person living with EB

#### **DEBRA International project team**

- K Mayre-Chilton CPG patient version project lead (United Kingdom) **CPG Coordinator - DEBRA International**
- O Mullins Editorial and format lead (United Kingdom) **Business Manager - DEBRA International**
- L A Taguchi Branding and design lead (Brazil) Mother of a person born with EB; Marketing Director - DEBRA Brazil
- M Cardoza Graphic designer (United Kingdom)
- A Winter Design assistant (United Kingdom) Fundraising Events Coordinator - DEBRA UK

# **CREDITS INFORMATION**

#### **DEBRA International**

DEBRA International is the umbrella organisation for a worldwide network of national groups that work on behalf of those affected by the rare genetic skin blistering condition, epidermolysis bullosa (EB). The first DEBRA was created over 40 years ago and is present in over 50 countries around the world.

www.debra-international.org office@debra-international.org

#### **EB** Without Borders

EB Without Borders is a key initiative of DEBRA International. Its mission is to help patients, families, and doctors in countries where there is no DEBRA structure to support them, and to assist new groups to form and develop.

ebwb@debra-international.org

#### **EB-CLINET**

EB-CLINET is the global clinical network of EB centres and experts.

www.eb-clinet.org office@eb-clinet.org

# **NOTES**


# **NATIONAL DEBRA GROUPS**

# \*

 Argentina www.debraargentina.org info@debraargentina.org +54 (011) 3965 4298



#### Australia www.debra.org.au admin@debra.org.au +61 (0) 427 937 003

+61 (0) 427 937 00 ► Austria

www.debra-austria.org office@debra-austria.org +43 1 876 40 30



www.debra-belgium.org info@debra-belgium.org +32 (0) 4 267 54 86



#### +32 (0) 4 267 54 86 Bosnia & Herzegovina www.debra.ba djeca.leptiri@hotmail.com

+387 33 328 284 ► Brazil

> www.debrabrasil.com.br web@debrabrasil.com.br +55 (047) 3237 6243

#### 🕒 🕨 Bulgaria

www.debrabg.net contact@debrabg.net +359 (0) 882 919 167

#### ► Canada

www.debracanada.org debra@debracanada.org +1 800 313 3012



Chile www.debrachile.cl info@debrachile.cl

# +56 2 22 28 67 25

www.debra.org.cn debra\_china@163.com +86 139 1850 3042

#### 🗕 🕨 Colombia

www.debracolombia.org info@debracolombia.org +57 1 62 365 09





Croatia www.debra.hr info@debra-croatia.com +385 1 4555 200

Cuba debra\_cuba@yahoo.com

- Czech Republic www.debra-cz.org info@debra-cz.org +420 532 234 318
- Finland
  www.allergia.fi/suomen-eb-yhdistys-ry
  suomenebyhdistys.debrafinland@gmail.com
  +358 9 473351
- France www.debra.fr contact@debra.fr +33 (0)7 78 95 83 44
- Germany www.ieb-debra.de ieb@ieb-debra.de +49 (0) 6461 9260887
- Hungary www.debra.hu posta@debra.hu +36 1 266 0465
- Ireland www.debraireland.org info@debraireland.org +353 1 412 6924
- Italy

www.debraitalia.com info@debraitalia.com +39 02 3984 3633

 Italy (Südtirol - Alto Adige) www.debra.it info@debra.it +39 335 10 30 23 5



# **NATIONAL DEBRA GROUPS**

	Slovakia
	www.debra-slovakia.org
	debra.slovakia@gmail.com
	+421 940 566 667
	Slovenia
	www.debra-slovenia.si
	info@debra-slovenia.si
	+386 31 348 303
	Spain
	www.debra.es
	info@debra.es
	+34 952 816 434
	Sweden
	www.ebforeningen.se
	malin.ch.net@gmail.com
	+46 (0)703 146 048
CJ	Switzerland
	www.schmetterlingskinder.ch
	debra@schmetterlingskinder.ch
205	+41 62 534 16 90
	Taiwan
	www.eb.org.tw
	taiwaneb2010@gmail.com
	+886 03 5734493
	+886 0966 521836
	Ukraine
	www.debra-ukraine.org
	info@debra-ukraine.org
	svitdebra@gmail.com +380 50 331 94 97
	United Kingdom (UK) www.debra.org.uk
	debra@debra.org.uk
	+44 (0)1344 771 961
	United States of America (USA
	www.debra.org
	staff@debra.org
	+1 (212) 868 1573
	+1 (855) CURE-4-EB

# Get involved with DEBRA International THE WORLD'S LEADING EB PATIENT ADVOCACY AND SUPPORT NETWORK

#### **DEBRA INTERNATIONAL IS REGISTERED AS A CHARITY IN AUSTRIA (ZVR 932762489)**



